

Content

12-25

Stainless steel shower drains Alca

Brings revolutionary solutions both in cleaning and in water flow rate.



Grids for shower drains

They are made of top quality materials, that accentuate the innovative modern design, which comes out from playfulness and variety.





22-25

Shower drains

Shower drain, two-sided grid and trap, all in one package.


You already know the traditional stainless steel shower drains as "Fit and Go", now also available in plastic version with two-sided grid (APZ19, APZ19BLACK, APZ20).



Plastic shower drains Alca

Easy to clean and made of materials that resist low temperatures and chemicals. These popular plastic shower drains are now also available with two-sided grid.





Together we create a place where you can recharge the energy again

Lets make it simple

We have launched a shower drain configurator on our website, which will significantly facilitate orientation in a wide portfolio of Alca shower drains. You are able to quickly find a shower drain suitable for your bathroom by selecting the items in the configurator according to your preferences.





Aica snower drains advantages 6-7
Grids Alca
Linear shower drains Alca 12-35
Shower drains APZ1, APZ4, APZ1BLACK, APZ6, APZ1612-17
Shower drain APZ15 18-19
Waste system APZ5 20-21
Shower drain APZ13, APZ23
Plastic linear shower drains 26-35
Plastic linear shower drains with stainless steel edge 34-35
Stainless steel floor drains 36-37
Specifications of Alca shower drains
Shower drains Alca overview 40-49
Stainless steel shower drains for perforated grids 40
Stainless steel shower drains for full grids 41
Stainless steel shower drain APZ13, APZ23
Waste system APZ5 and Antivandal system
Stainless steel floor drains overview $\dots 45$
Plastic linear shower drains 46-49
Alca Group company 50-51



with two-sided grid



25 years of experience

For 25 years, we have been producing a complete assortment for drainage. That is a quarter of a century of development and improvement of production processes and the products themselves. That's why we can offer you high quality with time-tested pride and confidence, which in our products is naturally combined with timeless but also modern design. An extended warranty of 25 years for stainless steel shower drains is proof that we are truly convinced of the quality of our products.





Shower drain is the basis of modern bathroom

Bet it safe and choose a reliable shower drain Alca.

> High flow rate of water up to 68 I/min

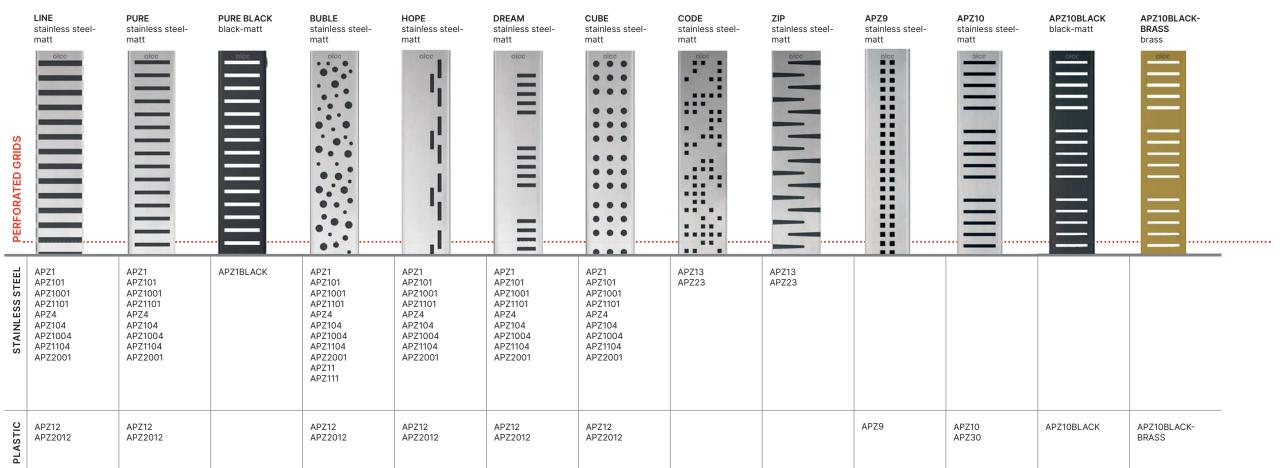
Completely cleanable trap


Low installation height (55 mm)

Wide grid variations



Grids for linear shower drains







Almost infinite palette of possibilities

Wide range of grids

Whether you let the grid stand out or whether you are a lover of minimalism and want the grid to be optically linked to the floor tiles, it's up to you. We offer a wide selection of interesting grids in various designs and materials. Let yourself be inspired.



Perforated grids

Perforated grids Alca are based on playful variations of geometric shapes. So you can easily choose the right one according to your taste. They are available in high gloss or brushed matt. The standard version is made of stainless steel with an option of even higher grade for agressive enviroments such as swimming pools.

Full grids

The base of the grid consists of a U-profile made of stainless steel. On this U-Profile we can attach a solid plate of stainless steel, tempered glass or brass. With this wide range of surface options available, the full Alca grid becomes a jewel of your bathroom.

Grids for embedding tiles

Stainless steel grids are finished with a rough surface, which is designed for easy gluing tiles or waterproof wood.

Grid without edge for embedding tiles

We introduce the stainless steel grid without edge for embedding tiles APZ15. This grid then becomes part of the tiling and fully merges with the rest of the bathroom.

Prismatic grid

This solid stainless steel prismatic grid offers a novel alternative. The distinctive design stands out from the standard to become a true feature of your bathroom.

Two-sided grids

The grid gives the choice – either full stainless steel grid or by simply rotating the grid for embedding tiles. You can make the final decision even after installation of the shower drain without any construction modifications.



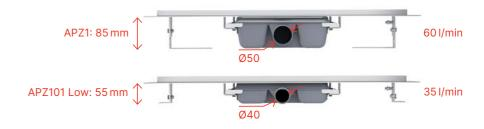


Reliable choice meets all your requirements

Shower drain APZ1 for perforated grids

Our designers have developed shower drains Alca in various types, allowing a perfect fit into diverse bathroom styles. Delivering even more individuality to its owners. Stainless steel shower drain Alca uses two drain outlet chambers with removable strainers. The lowest installation height for Alca drains is from 55 mm (APZ101 Low) to 85 mm (APZ1). Height 55 mm is suitable for house renovations. Height 85 mm is ideal for new buildings.













Variant to the wall APZ4 Flexible

Linear drains APZ4, APZ104 Low, APZ1004 and APZ1104 Low are designed to be installed directly to the wall of the shower enclosure.


The vertical flange can be adjusted to suit wall tiles 6–12 mm in thickness. This eliminates the need to compensate for any differences in tile thickness with adhesive. Unlike other shower drains, the Flexible drain is attached to the wall using a vertical flange. It is then covered with a waterproofing tape and wall tiles. This ensures a higher grade of waterproofing. Grading the floor towards the wall is also easier.



\leftarrow

APZ4 Flexible + grid BUBLE

Stainless steel shower drain with adjustable flange to the wall, with a perforated grid



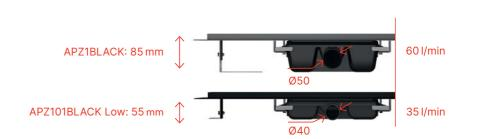


Black-matt will highlight the new look of your bathroom



Shower drain APZ1BLACK in black-matt finish

Our linear shower drains APZ1 and APZ101 are now available in the modern black-matt finish, supplemented by PURE BLACK grid. We always think about details, that is why the odour trap is black as well. It merges fully with the grid and the shower drain.



Comprehensive black-matt program

Black-matt program includes a number of other products:

- Flush plates

 (M278, M578, M678, M778, M778-5, M1878, M1878-7, M1978, M1978-7, FUN-BLACK, TURN-BLACK, MOON-BLACK)
- Bath traps (A55BLACK, A507BLACK, A564BLACK)
- Shower traps (A465BLACK-50, A49BLACK)
- Wash-basin traps (A400BLACK, A4320BLACK, A4000BLACK)
- Wash-basin wastes (A392BLACK, A396BLACK)
- Angle valves (ARV001-BLACK, ARV003-BLACK)
- Plastic shower drains (APZ10BLACK, APZ19BLACK)
- Floor drains (APV31BLACK, APV32BLACK)

www.alcadrain.com/en/program-black-matt



APZ1BLACK + grid PURE BLACK

Stainless steel shower drain in black-matt finish with perforated grid

Variants of stainless steel shower drains black-matt

APZ1BLACK APZ101BLACK Low

 \rightarrow see p. 40







Choice of 7 grids


Shower drain APZ6 for full grids

As an alternative to perforated grids we offer a range of grid designs made of glass, massive prismatic grid or the popular grid for embedding tiles. They are designed for shower drains APZ6 or APZ16 Wall with fixed vertical flange to the wall.

Full grid



Prismatic grid














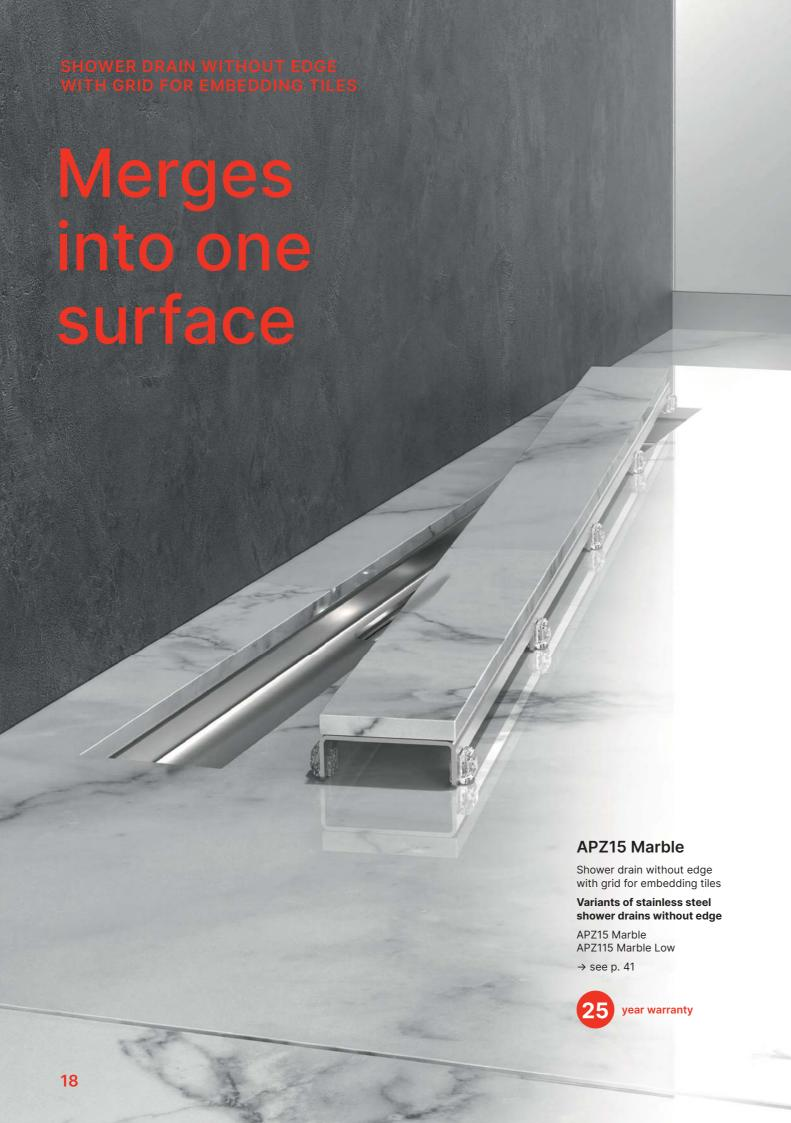
A variant to the wall APZ16 Wall

Linear shower drain APZ16 Wall combines the benefits of the linear drain APZ6 for full grids and vertical fixed flange to the wall. The vertical flange with a fixed distance of 15 mm from the shower drain body edge can suit wall tiles 6–12 mm in thickness.



APZ16 Wall + grid FLOOR

Stainless steel shower drain with fixed flange to the wall, with a grid for embedding tiles



Both shower drain and grid without edge

Shower drain without edge APZ15 and grid for embedding tiles

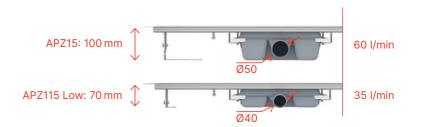
The new generation of stainless steel shower drains APZ15 is produced especially for design focused installations. The water is drained by two slots in the floor of the bathroom that hides the stainless steel shower drain. The overall finish is not interrupted by the edge of the grid.

Unlimited paving height

Thanks to the fact that the shower drain and grid have no edges, you are not limited in any way when choosing tiles. You can use the surface of any height, from ultra-thin large-format tiles to robust natural stone slabs.











Pure design lines

We think that the great inventions may not be pompous. All the sophisticated and complex technical solutions remain hidden and all what is visible is simple and beautiful. Grid for embedding tiles is brilliant in its simplicity.

Possibility of atypical lengths

Dimensions up to 2200 mm made in one piece.









It illuminates the space or hides perfectly

Waste system for installation in wall

The system is particularly suitable for areas with greater frequency of use, such as swimming pools, spas and wellness centers. The cover panel can be chosen in a gloss or matt finish, or it can be embedded with tiles that blend perfectly with your shower. Water flows into the drain only between the edge of the floor tiles and the cover of the drain system.



alca




APZ5-SHADE Spa



APZ5-TWIN Spa





Available in colors: blue, white, green, red and rainbow

Drain ALCA LIGHT with lighting

ALCA LIGHT is a LED illuminated waste system APZ5 Spa. It brings pleasant subdued lighting that enhances the function and design of your bathroom.




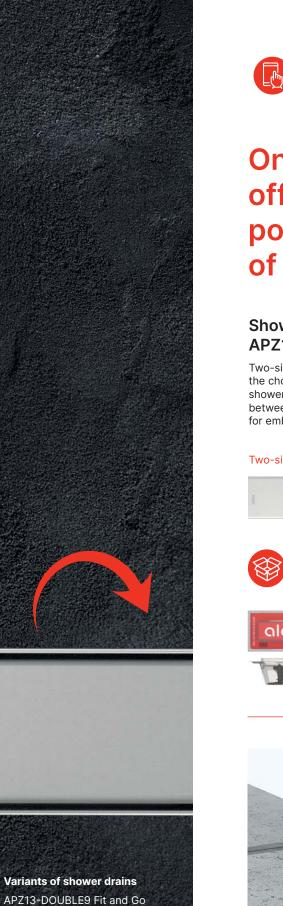






RAINBOW (RGB) AEZ124





Variants of shower drains

APZ23-DOUBLE9 Fit and Go

APZ13 Modular

APZ13-DOUBLE9

Stainless steel shower drain \rightarrow see p. 42–43

+ grid DOUBLE

with two-sided grid

Fit and Go



One grid offering two possibilities of use

Shower drain **APZ13-DOUBLE9 Fit and Go**

Two-sided grid DOUBLE offers the choice of grid design even after the shower drain installation – you can choose between full stainless steel grid and grid for embedding tiles.

Two-sided grid DOUBLE





23





APZ13-DOUBLE9-550,

650, 750, 850, 950

Extra low trap:


54 mm

Low trap: APZ13-DOUBLE9:

APZ13-DOUBLE6:



alca



A variant to the wall APZ23-

a fixed flange to the wall is attractive in design as well it enables sloping to the floor much easier.



APZ23-DOUBLE9 Fit and Go Wall + grid DOUBLE

Stainless steel shower drain to the wall with two-sided grid

alca



Adjustable drain height

Individually adjustable anchor legs ensure trouble free installation, even when faced with significant unevenness of the underlying surface.



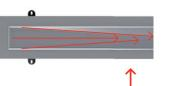
Combined odour traps

The new combined odour traps for shower drain APZ13 protect against the penetration of odours from the sewer even after drying of the water in the trap.



Cleanable odour trap

The water odour trap is fitted with a screen that catches hair and other debris. Moreover, the screen is easily removable for trap cleaning without the use of chemicals. Removal of the screen permits the use of standard tools for clearing obstructed pipes.



Sloping inner gradient

We have introduced a gradient towards the outflow. This ensures maximum water flow rate and simplifies manual cleaning.




One piece construction with smooth finish

The body of each shower drain Alca is precisely rounded and surface finished using the latest technology designed, developed and built by Alca engineers. Thanks to this, the drains are very pleasant to touch and even enhance the pleasant experience of everyday showering. Form, finish and design enhance the users overall shower experience.



Rotatable trap

Horizontal rotary trap provides unlimited possibilities for drain pipe connection in all directions. In addition, you do not need any other add-on fittings during the installation.



Modular system

Introducing APZ13 Modular and APZ23 Modular Wall. The set consists of three basic components, which are the shower drain body, the odour trap and the grid. The shower drain body is made of one piece of stainless steel with in-built gradient, and you can choose three lengths - 750, 850 and 950 mm. The odour trap is rotatable and we offer three height variants. The main difference is in the construction height and the associated flow rate. The high odour trap with a flow rate 58 I/min is ideal for new buildings and wherever there is sufficient space. The low and extra-low profiles are determined for the places where it is needed to save space. You can choose from perforated grids or full grids, grids for embedding tiles and prismatic grids.

For more information see p. 43

24

DOUBLE9 Fit and Go Wall

The version of the shower drain Fit and Go with



Real luxury is a possibility of choice

What is the real innovation? In principle it is something that will simplify the work and bring more comfort. We follow this motto exactly when developing the design and technology of our products.

We are pleased that thanks to this approach some of our products have already become bestsellers. We believe that the same fate awaits Fit and Go.

It has two main advantages. It is a comprehensive solution that includes everything you need. And as a plus leaves you the choice of the grid design until the last moment, to finish the appearance of your bathroom.







Popular plastic shower drains now with two-sided grid

Even more variants

The two-sided grid is now also included with these plastic shower drains:

APZ19 Simple (gray drain body + stainless steel two-sided grid). It replaces the APZ8 shower drain in the product range.

APZ19BLACK Simple (black drain body + black stainless steel two-sided grid).

APZ20 Simple (black drain body with stainless steel rim + stainless steel two-sided grid). It replaces the APZ18 shower drain in the product range.







Other variants

Shower drain APZ19BLACK Simple

Basic model from the range of plastic shower drains in black design.











Each space deserves a functional solution

Plastic linear shower drains

They are made of highly durable plastic that resists frost and chemicals. All have a combined odour trap that protects against the penetration of odours from the sewer even after drying of the water in the trap or double compartment trap with high water flow rate (APZ12). For easy cleaning the trap can be completely disassembled up to the waste pipe.

Shower drains APZ9 and APZ10 Simple

The basic model of plastic shower drain series features low building height of 62 mm which is particularly suitable for reconstructions and other builds, where there is a problem with a lack of space in the floor.











Shower drain APZ12 Optimal

Shower drain suitable as an economical solution to projects and other places where it is required to comply with different standards. It has a sloped inner gradient and a double compartment odour trap with a simple cleaning ability and flow rate up to 63 l/min. We guarantee you that your bathroom will not be flooded even if installing large format shower head with high water flow. We offer perforated grids, full grids or grids for embedding tiles or water-resistant wood, they are not included in the package.















A bestseller design in shower drains to the wall

Linear plastic shower drain APZ30 Wall with a fixed vertical flange to the wall

The traditional plastic shower drain APZ10 Simple is now available with a fixed flange to the wall as APZ30 Wall. Choose the solution that best suits your needs - to the wall or into the space.









Advantages of placing

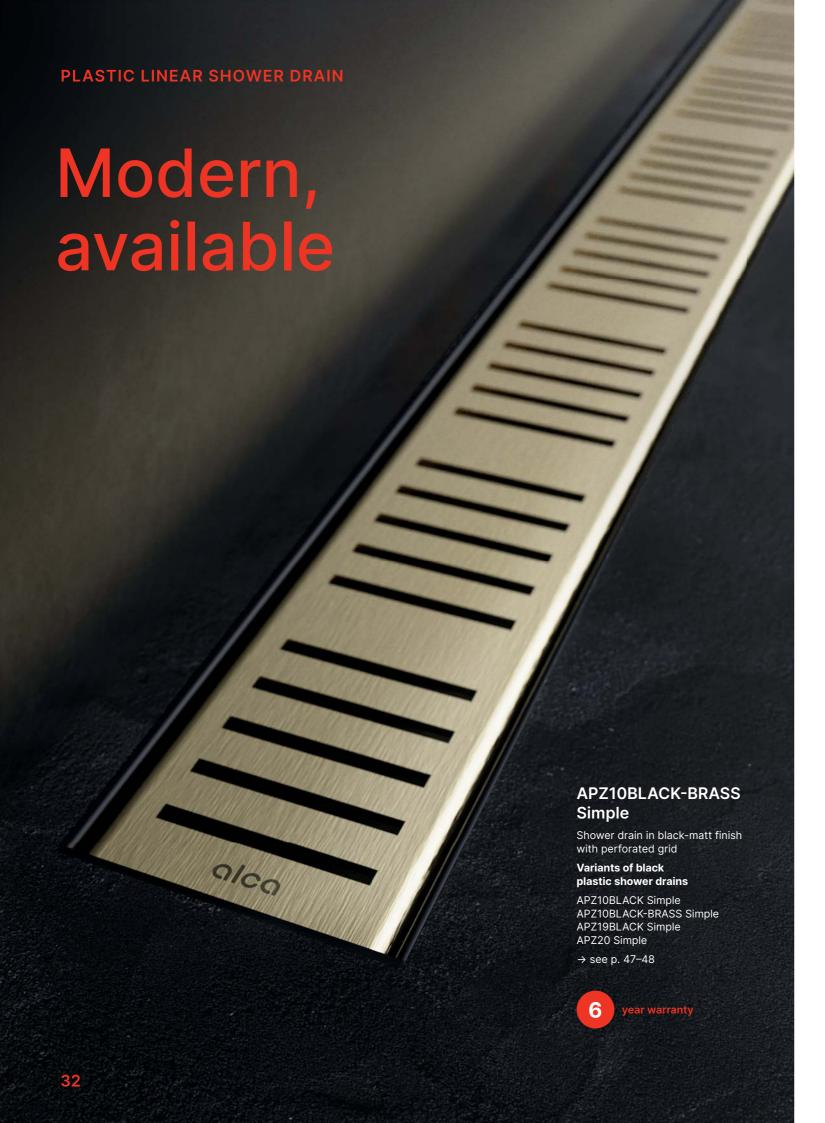
the shower drain to the wall

A shower drain placed to the wall will provide reliable and discreet service. It will allow your pavement to better stand out and highlight the elegance of the shower enclosure. Easier floor sloping in a single direction is just an extra bonus.

For all types of tiles

The vertical flange with a fixed distance of 16 mm from the shower drain body edge can suit wall tiles of 6-12 mm in thickness.







Traditional plastic shower drain in the non-traditional look conception

Linear plastic shower drain APZ10BLACK

You can now brighten up your bathroom with a plastic shower drain in black-matt or brass finish. Resistant surface treatment ensures long life and easy maintenance.

all in package





APZ10BLACK / APZ19BLACK:









Compreensive black-matt program

- Flush plates
- Bath wastes and traps
- Shower wastes and traps
- Wash-basin traps
- Wash-basin wastes
- Angle valves
- · Plastic shower drains
- Floor drains

www.alcadrain.com/en/program-black-matt



Stainless steel edge, two-sided grid

alca

APZ20 Simple

Shower drain with a stainless

steel edge and perforated grid

year warranty

The economic variant for the perfect look

Plastic linear shower drain with stainless steel edge

The optimal price quality ratio present an economical solution in segment of shower drains. The grid and the edge of plastic shower drain are made of high quality stainless steel. Other plastic parts of the shower drain and odour trap remain hidden in the floor.



Shower drain APZ20 Simple with stainless steel edge

Due to the low installation height of 62 mm plastic shower drain APZ20 is particularly suitable for reconstruction of residential buildings. They are made of highly durable plastic that resists frost and chemicals.

Grid APZ20 Simple








APZ20 Simple with stainless steel edge + grid APZ20 Simple

Shower drain with stainless steel edge and grid APZ20 Simple

















MPV013







MPV016

Pinnacle of floor drain design

This new model of indoor drainage system was created as an alternative to our classic stainless steel shower drains. It gives customers another interesting option of bathroom drainage, while maintaining superior technical features and exceptional modern design. For those who prefer floor drains, or who for various reasons can not use shower drains, these stainless steel floor drains are a clear choice.

Combined odour trap is included in the packaging

P143

P144





P145



Three height options of traps



Floor drain with two-sided grid

Stainless steel floor drain with two-sided stainless steel grid, 130×130 mm, DN110, without odour trap. Suitable for embedding tiles with a thickness of 12 mm.

The inlet can be connected directly to the sewer, or it can be supplemented with a trap with a side or direct drain.











APVN0100





Specifications of Alca shower drains

Low installation height

Low installation height:

from 55 mm for drains with an outlet pipe diameter of 40 mm (suitable for renovations). from 85 mm for drains with an outlet pipe diameter of 50 mm (suitable for new buildings).



25 year warranty

Material used:


Stainless Steel DIN 1.4301.

Treatments of materials employed:

Pickling and passivation, electrochemical polishing.

Protection against dirt during installation:

The collar and trap are protected by foil, and the channel itself by a styrofoam insert.



High flow rate (up to 68 I/min)

Maximum water flow rate:

68 I/min for drains with an outlet pipe diameter of 50 mm. 44 I/min for drains with an outlet pipe diameter of 40 mm.

Two traps in one:

The high flow rate achieved by the double compartment trap system.

Standard:

EN 1253-1



Completely cleanable trap

Material:

polypropylene

Construction:

2 outlet compartments, 2 removable inlet parts and 2 protective grid traps.

The protective grid trap will catch most of the dirt, but by removing it and the inlet part you can clean the drain all the way to the waste pipe.



Combined dry odour trap

38

Optional accessories for stainless steel shower drains

For areas such as recreation facilities, utility rooms and premises with seasonal use the problem associated with the possibility of drying out of the water trap can be eliminated by installation of a combined odour trap.

P095 for stainless steel shower drains APZ1, APZ4, APZ5, APZ6, APZ15, APZ16, APZ11, APZ1001, APZ1004, APZ1006, APZ1016, ARZ1



If there is no water flow through the waste, the flaps remain closed and even when the water seal dries out they still prevent odours rising from the sewer.



In normal use the flaps open and close to allow the water to drain out.

P143, P144, P145

for stainless steel shower drain APZ13, APZ23 and for stainless steel floor drains APV110, APV120, APV130





Complete package includes all accessories: • Shower drain pre-assembled with a trap

- · Installation set (bolts, plugs)
- · Waterproofing tape
- · Protective foil covering for the collar and inlet pipe, and protective insert for drainage channel



Tailor made solutions available

Complete

includes all

accessories

package

Length range: 300-2,200 mm for a single section. Lengths greater than 2,200 mm can be achieved by connecting sections as required.

Height variants: Different edge heights and depths of the drainage channel can be supplied on request.

Odour trap: Can be positioned wherever the customer wishes. Depending on the water flow, more than one trap can be used in a single drain.

Material: Standard stainless steel DIN 1.4301. For aggressive environments (swimming pools) stainless steel DIN 1.4404.



11111 11111

HIII HIII HIII HIII

Maintenance

Grid maintenance

To maintain a perfect look, clean the system at least once a month. Do not use sharp objects or abrasives for cleaning as that can damage the surface of the grid. Video tutorial on www.alcadrain.com





- 1 shower drain Alca
- 2 odour trap
- 3 podkladový beton
- 4 oundation slab
- 5 primer coat
- 6 waterproofing tape
- 7 waterproofing material
- 8 adhesive
- - - 12 grid Alca

10 flexible filler

11 installation legs





Stainless steel linear shower drains

For a perforated grid

APZ1, APZ101 Low, APZ1BLACK, APZ101BLACK Low

Shower drain with an edge for perforated grid (300, 550, 650, 750, 850, 950, 1050, 1150, 1450 mm) Atypical lengths upon request.













APZ1001, APZ1101 Low

Shower drain with an edge for perforated grid, bottom outlet (300, 550, 650, 750, 850, 950, 1050, 1150, 1450 mm) Atypical lengths upon request.





APZ2001

Shower drain with an edge for perforated grid, without an odour trap (300, 550, 650, 750, 850, 950, 1050, 1150 mm) Atypical lengths upon request.



For full grids

APZ6 Professional, APZ106 Professional Low

Shower drain with an edge for full grid (300, 550, 650, 750, 850, 950, 1050, 1150 mm) Atypical lengths upon request.



APZ16 Wall, APZ116 Wall Low



APZ1006 Professional, APZ1106 Professional Low Shower drain with an edge for full grid, bottom outlet (300, 550, 650, 750, 850, 950, 1050, 1150 mm) Atypical lengths upon request.



APZ1016 Wall, APZ1116 Wall Low







41





Stainless steel linear shower drains

Stainless steel shower drains APZ13-DOUBLE9 Fit and Go, APZ23-DOUBLE9 Fit and Go Wall





Package content

- Shower drain
 Two-sided grid DOUBLE (full grid or grid for tile embedding
 Waterproof tape at the length of the linear drain
- Low odour trap APZ-S9
- Combined odour trap SMART
- Anchoring kit (screws, dowels)
 Installation legs
- Dismantling hook









Package content

- Shower drain to the wall
 two-sided grid DOUBLE (full grid or grid for tile embedding
 Waterproof tape at the length of the linear drain
- Low odour trap APZ-S9
- Combined odour trap SMART Anchoring kit (screws, dowels)
- Installation legsDismantling hook



Stainless steel shower drains APZ13 Modular, APZ23 Modular Wall









Extra-low trap DN40 and set of adjustable legs





APZ-S9

Low trap DN50 and set of adjustable legs







APZ-S12

Trap DN50 and set of adjustable legs







Optional accessories

P143 Combined odour trap

P144 Combined odour trap

Combined odour

P145









Stainless steel linear shower drain

Waste system in wall

APZ5 Spa

Waste system for installation in walls (650, 750, 850, 950, 1050 mm)









ALCA LIGHT

APZ5 S	pa backlight	Length varieties of backlighting for APZ5 Spa shower drains					
Lighting colour	Length of the drain (mm)	650	750	850	950	1 050	
White		AEZ 120-650	AEZ 120-750	AEZ 120-850	AEZ 120-950	AEZ 120-1050	
Blue		AEZ 121-650	AEZ 121-750	AEZ 121-850	AEZ 121-950	AEZ 121-1050	
Green	Code of backlighting in the length of the drain —	AEZ 122-650	AEZ 122-750	AEZ 122-850	AEZ 122-950	AEZ 122-1050	
Red	and longer of the drain	AEZ 123-650	AEZ 123-750	AEZ 123-850	AEZ 123-950	AEZ 123-1050	
Rainbow		AEZ 124-650	AEZ 124-750	AEZ 124-850	AEZ 124-950	AEZ 124-1050	

Source for backlighting APZ5 Spa – AEZ 320

Antivandal

APZ11 Antivandal, APZ111 Antivandal Low

Shower drain Antivandal with grid (300, 550, 650, 750, 850, 950, 1050, 1150 mm)







The grid is included



Stainless steel strips for sloping floors in showers



Code	Flange height	Length (mm)	Type	Version
APZ901M/1000	12	1000	left	matt
APZ902M/1000	12	1000	right	matt
APZ903M/1000	14	1000	left	matt
APZ904M/1000	14	1000	right	matt
APZ901M/1200	12	1200	left	matt
APZ902M/1200	12	1200	right	matt
APZ903M/1200	14	1200	left	matt
APZ904M/1200	14	1200	right	matt
APZ901M/1600	12	1200	left	matt
APZ902M/1600	12	1200	right	matt
APZ903M/1600	14	1200	left	matt
APZ904M/1600	14	1200	right	matt
APZ905M/1000	12	1000	double-sided	matt
APZ905M/1200	12	1200	double-sided	matt
APZ906M/1000	14	1000	double-sided	matt
APZ906M/1200	14	1200	double-sided	matt

Stainless steel corner shower drains

all in package

ARZ1

Corner shower drain without an edge for perforated grids













Stainless steel floor drains

APV110

Floor drain stainless steel extra-low 130×130 mm side outlet, without grid, Combined odour trap SMART





Combined odour trap in the package




APV120

Floor drain stainless steel low 130×130 mm side outlet, without grid, Combined odour











APV130

Floor drain stainless steel 130×130 mm side outlet, without grid, wet odour trap









MPV012









Drain throat extension neck + Two-sided grid 130×130, stainless steel



Floor drain 130×130 mm side outlet, stainless steel grid, wet odour trap



Floor drain 130×130 mm straight outlet, stainless steel grid, wet odour trap







Plastic linear shower drains

For a perforated grid

APZ9 Simple

Shower drain with an edge for perforated grid (550, 650, 750, 850, 950 mm)



APZ9 Simple



The grid is included

APZ10 Simple

Shower drain with an edge for perforated grid (550, 650, 750, 850, 950 mm)





The grid is included

APZ30 Wall

Shower drain with an edge for perforated grid (650, 750, 850 mm)



APZ30 Simple



The grid is included



- Package content
- Shower drain Grid
- Waterproof tape at the length of the linear drain
 Combined odour SMART trap
- Anchoring kit (screws, dowels)
- Installation legs
- Dismantling hook





Package content

- Shower drain
- Grid
 Waterproof tape at the length of the linear drain
- Combined odour SMART trap
- · Anchoring kit (screws, dowels)
- Installation legs Dismantling hook





all in package

Package content

- Shower drain
- Waterproof tape at the length of the linear drain
- · Combined odour SMART trap
- Anchoring kit (screws, dowels)
- Installation legs
- Dismantling hook



APZ10BLACK Simple

Shower drain with an edge for perforated grid, black-matt (550, 650, 750, 850, 950 mm)



APZ10BLACK Simple



The grid is included

APZ10BLACK-BRASS Simple

Shower drain with an edge for perforated grid, brass (550, 650, 750, 850, 950 mm)



APZ10BLACK-BRASS Simple



all in package

Package content

- Shower drain
- Grid
- Waterproof tape at the length of the linear drain
 Combined odour SMART trap
- Anchoring kit (screws, dowels)
- Installation legs Dismantling hook





all in package

Package content

- Shower drain
- Grid
 Waterproof tape at the length of the linear drain
 Combined odour SMART trap
- · Anchoring kit (screws, dowels)
- Installation legsDismantling hook







Plastic linear shower drains

For two-sided grid

APZ19 Simple

Shower drain with an edge for two-sided grid (550, 650, 750, 850, 950 mm)



APZ19BLACK Simple

Shower drain with an edge for two-sided grid, black-matt (550, 650, 750, 850, 950 mm)



The grid is included

The grid is included

APZ20 Simple

Shower drain with a stainless steel edge for two-sided grid (550, 650, 750, 850, 950 mm)





Package content

- Shower drain
- Grid
- Waterproof tape at the length of the linear drain
 Combined odour SMART trap
- Anchoring kit (screws, dowels)
- Installation legs
- Dismantling hook





Package content

- Shower drain
- Grid
 Waterproof tape at the length of the linear drain
 Combined odour SMART trap
- · Anchoring kit (screws, dowels)
- Installation legs Dismantling hook





all in package

Package content


- Shower drainGrid
- Waterproof tape at the length of the linear drain
- Combined odour SMART trap
- Anchoring kit (screws, dowels)
- Installation legsDismantling hook



For perforated grid, full grid or grid for embedding tiles

Shower drain with an edge for perforated grids or tile embedding (650, 750, 850, 950, 1050 mm)







acaGROUP

Respect, reliability, innovation.
These are our values. We are Alca Group.



International branches



Complete assortment of sanitary technology, system walls and piping systems

alca

Sanitary technology, system walls

Alca was founded in 1998, since 2021 it is part of the Alca Group. The largest manufacturer of sanitary ware in Central and Eastern Europe on an area of over 110,000 m², it produces more than 1,000 sanitary products – valves, traps, WC systems, shower drains, floor drains, toilet seats and other assortment.

Furthermore it is a manufacturer of prefabricated system walls Alcasystem. This modular system for dry construction offers a complex solution for water supply, waste, electrical installation, sanitary technology and sound insulation, making it ideal for medium and large projects.









Piping systems, floor heating and ceiling cooling systems

FV - Plast was founded in 1990 and has been part of the Alca Group since 2021. Since its establishment, it has been involved in the production of a complete range of pipe systems for water distribution and heating. The product portfolio also includes floor heating and ceiling cooling systems. Currently, FV - Plast is the largest producer of PP-RCT pipes in Central Europe and the only Czech producer of PERT and AL-PERT pipes.

a Cagroup



Sanitary technology, system walls

Czech Republic
Alcadrain s.r.o.
Komunardů 1626/35
170 00 Praha 7 - Holešovice
T: +420 519 821 117 - sale
T: +420 519 821 041 - export
alcadrain@alcadrain.com
www.alcadrain.com



Piping systems, floor heating and ceiling cooling systems

Czech Republic FV – Plast a.s. Kozovazská 1049/3 250 88 Čelákovice T: +420 326 706 711 fv-plast@fv-plast.cz www.fvplast.com

Our team of specialists is always on hand to help with design, installation and quote project prices.

The warranty stated for individual products applies only to the functional technical properties of the product, does not apply to wear and tear of the product caused by its normal use or defects caused by non-compliance with general product handling principles or non-compliance with product instructions. Complete warranty conditions at www.alcadrain.com/guarantee.



Czech manufacturer, ISO 9001:2015 Edition 2/2024 EN, © Alcadrain s.r.o. Changes in dimensions and design reserved.